Software Embedded WLAN Module IEEE802.11b/g/n

WYSACVLXY-XX

Data Sheet

ATTENTION: This module has an API (Application Programming Interface) Specification that is under Japan export control. Depending on the customer's country and application (e.g. weapons), Taiyo Yuden may not be able to provide the API Specification to all customers. Please contact your local Taiyo Yuden sales office for additional information.

To contact your local sales office and for additional product information, please visit www.ty-top.com.

Document constituent list

Control name	Control No.	Document Page
General Items	HD-AG-A150096	1/2 - 2/2
Absolute maximum ratings	HD-AM-A150096	1/1
Electrical characteristics	HD-AE-A150096	1/4 - 4/4
Circuit schematic	HD-MC-A150096	1/2 - 2/2
Outline / Appearance	HD-AD-A150096	1/5 - 5/5
Pin Layout	HD-BA-A150096	1/3 - 3/3
Reflow profile		1/1
Software Specification		1/8 – 8/8

Rev. record

19-Jan.-2016> Ver.0.1 Release tentative version

19-Feb.-2016>Ver.0.2

Revised Electrical characteristics – Revised power consumption Revised Outline/Appearance – Added indications of shield case

18-Mar.-2016>Ver.0.21

Revised description of cover page

24-Mar.-2016>Ver.0.9 Official release Candidate

Revised description of cover page

31-Mar.2016>Ver.1.0 Official release

WYSACVLXY-XX

Control No.		Control name
HD-AG-A150096	(1/2)	General Items

Scope

This specification ("Specification") applies to the hybrid IC for use *Wireless LAN* module ("Product") manufacture by TAIYO YUDEN Co., Ltd. ("TAIYO YUDEN")

- 1. Part Number: WYSACVLXY-XX
- 2. Function: Radio frequency transfer Module. (IEEE802.11b/g/n standard conformity)
- 3. Structure: Hybrid IC loaded with silicon monolithic and GaAs semiconductor
 Ability of lead free mounting at customer's assembly (Heat resistance of this Product) : Yes
 Containment of hazardous substance in this Product
 - *This product conforms to RoHS Directive (2011/65/EU).
- 4. Outline: 44-pin leadless chip carrier
- 5. Marking: Japan ID, IC ID, FCC ID, Manufacture, Model, Lot number, Part number
- 6. Features:

-IEEE802.11b/g/n standard conformity

Transmit speed: WLAN11n (72.2/65/58.5/57.8/52/43.3/39/28.9/26/21.7/19.5/14.4/13.0/7.2/6.5),

WLAN11g (54/48/36/24/18/12/9/6Mbps), WLAN11b (11/5.5/2/1 Mbps),

Channel Number: 1 to 11 channel

Host interface: UART

Built-in WLAN front end, Flash Memory, Xtal, Power circuits Embedded TAIYO YUDEN standard application software

- 7. Security: WPA-2 using AES/CCMP along with legacy security features
- 8. Packing:

Packaging method: Tray
Packaging unit: 84pcs/Tray
840pcs/Box

- 9. Notes:
 - a. Any question arising from this Specification shall be solved through mutual discussion by the parties hereof.
 - b. This Product is not designed for radiation durable and should not be used under the circumstance of radiation.
 - c. The operating conditions of this Product are as shown in this Specification. Please note that TAIYO YUDEN shall not be liable for a failure and/or abnormality which is caused by use under the conditions other than the operating conditions hereof.
 - d. This Product mentioned in this Specification is manufactured for use in consumer products. Before using this Product in any special equipment (such as medical equipment, space equipment, air craft, disaster prevention equipment), where higher safety and reliability are duly required, the applicability and suitability of this Product must be fully evaluated by the customer at its sole risk to ensure correct and safety operation of those special equipments. Also, evaluation of the safety function of this Product even for use in general electronics equipment shall be thoroughly made and when necessary, a protective circuit shall be added at design stage, all at the customer's sole risk.

Control No.		Control name
HD-AG-A150096	(2/2)	General Items

- e. i) You are requested to fully check and confirm by the start of mass production of this Product that (1) no bug, defect or other failure is included in firmware incorporated in this Product ("Incorporated Software"), (2) no bug defect or other failure is caused by installation of this Product with Incorporated Software into customer's products, and that Incorporated Software fully meets customer's intended use, although TAIYO YUDEN sufficiently inspects or verifies quality of Incorporated Software.
 - ii) Please note that TAIYO YUDEN is not responsible for any failure arising out of bugs or defects in Incorporated Software.
- f. TAIYO YUDEN warrants only that this Product is in conformity with this Specification for one year after purchase and shall in no event give any other warranty.
- g. Communication between this Product and others might not be established nor maintained depending upon radio environment or operating conditions of this Product and other *ISM band* at 2.4GHz products.
- h. In order to take tests for getting the certification of each country's Radio Law with a device incorporating this module, it is necessary to make the software in Host to put the module into test condition. Please contact TAIYO YUDEN for further details.
- i. This Product operates in the unlicensed ISM band at 2.4GHz. In case this Product is used around the other wireless devices which operate in same frequency band of this Product, there is a possibility that interference occurs between this Product and such other devices. If such interference occurs, please stop the operation of other devices or relocate this Product before using this Product or do not use this Product around the other wireless devices.
- j. Please evaluate adequately our module incorporated to your products before mass production.
- k. Part Number Modification Notice

Part numbers for sample modules or part numbers you see in this Specification are TAIYO YUDEN standard part numbers. When any modification is made to modules to meet requested specifications, the part number will carry a different part number, due to forfeit originality. Additionally, part numbers may be modified based on mass production stage or other related stages. Please contact TAIYO YUDEN to confirm whether your part number needs to be modified.

Please see the following examples for cases that part numbers are modified:

- for specific firmware version (our standard item firmware will be upgraded occasionally)
- for specific MAC address (our standard item MAC address is owned by TAIYO YUDEN)
- for other relevant cases (specific or different setting, form, sizes, or display etc..)
- m. Caution for Export Control

This Product may be subject to governmental approvals, consents, licenses, authorizations, declarations, filings, and registrations for export or re-export of the Product, required by *Japanese Foreign Exchange and Foreign Trade Law(including related laws and regulations)* and/or any other country's applicable laws or regulations related to export control.

In case you will export or re-export this Product, you are strongly recommended to check and confirm, before exporting or re-exporting, necessary procedures for export or re-export of this Product which is required by applicable laws and regulations, and if necessary, you have to obtain necessary and appropriate approvals or licenses from governmental authority at your own risk and expense.

WYSACVLXY-XX

Control No.		Control name
HD-AM-A150096	(1/1)	Absolute maximum ratings

Absolute maximum ratings

Item	Symbol		Remark			
Item	Symbol	Min.	Тур.	Max.	Unit	Remaik
Supply voltage 1	VIO	-		3.63	V	
Supply voltage 2	VIOH	-		3.63	V	
Supply voltage 3	VIOF	-		3.63	V	
Supply voltage 4	V33	-		3.63	V	
Storage temperature range	Tstg	-40		85	Degrees C	
Operation temperature range	Topr	-30	25	85	Degrees C	

Recommendation operating range

Item		Rating				
	Symbol	Min.	Тур.	Max.	Unit	Remark
Supply voltage 1	VIO	3.0	3.3	3.6	V	
Supply voltage 2	VIOH	3.0	3.3	3.6	V	
Supply voltage 3	VIOF	3.0	3.3	3.6	V	
Supply voltage 4	V33	3.0	3.3	3.6	V	

TAIYO YUDEN CO., LTD.

Control No.		Control name
HD-AE-A150096	(1/4)	Electrical characteristics

DC Specifications

Peak Current / Power consumption

The Specification applies for Topr.= 25 degrees C, Supply voltage=Typical voltage

No.	Parameter	Condition	Symbol	Min.	Тур.	Max.	Unit	Remark
1	Peak Current	V33I	lp1	-		400	mA	
2	Power consumption3	Burst Tx (72.2Mbps)	Pc3	-	267	-	mW	Duty 4.2%
3	Power consumption4	Continuous Rx (72.2Mbps)	Pc4	-	271	•	mW	
4	Power consumption5	Burst Tx (54Mbps)	Pc5	-	347	-	mW	Duty 25.4%
5	Power consumption6	Continuous Rx (54Mbps)	Pc6	-	267	•	mW	
6	Power consumption7	Burst Tx (11Mbps)	Pc7	-	545	•	mW	Duty 46.8%
7	Power consumption8	Continuous Rx (11Mbps)	Pc8	-	267	-	mW	
8	Power consumption9	WLAN: Deep sleep and MPU: Stand By	Pc9	-	2	-	mW	Note1

Note1: Executed by embedded software's commands which are "WDPS1" followed by "WSBY0".

Digital Pad Ratings

No.	Parameter	Condition	Symbol	Min.	Тур.	Max.	Unit	Remark
1	Input high voltage		VIH	0.7*VIO	-	VIO+0.4	V	
2	Input low voltage		VIL	-0.4	-	0.3*VIO	V	
3	Output high voltage	I _{OH} =3mA	VOH	VIO-0.5V	-	-	V	
4	Output low voltage	I _{OL} =4mA	VOL	-	-	0.4	V	

TAIYO YUDEN CO., LTD.

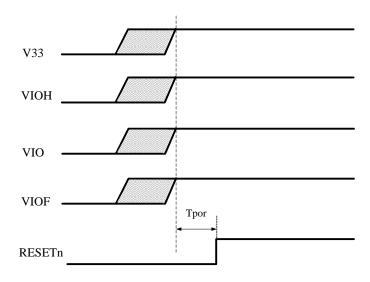
Control No.		Control name
HD-AE-A150096	(2/4)	Electrical characteristics

AC Specifications

Power on sequence

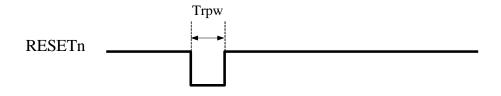
	Parameter	Condition	Symbol	Min	Тур	Max	Unit	Remark
1	Valid Power to RESETN de-asserted		Tpor	300	ı	ı	mS	

RESETn must remain asserted for minimum of Tpor after V33 and VIOH, VIO, VIOF are stable.



RESETn Pulse Width

Parameter	Condition	Symbol	Min	Тур	Max	Unit
Minimum reset pulse width on RESETn pin	-	Trpw	300			ms



TAIYO YUDEN CO., LTD.

TAIYO YUDEN CO., LTD.

Control No.		Control name
HD-AE-A150096	(3/4)	Electrical characteristics

RF Specifications (WLAN 11n/72.2Mbps, OFDM)

The Specification applies for Ta=25 degrees C, Supply voltage =Typical voltage.

No.	Parameter	Condition	Symbol	Min	Тур	Max	Unit	Remark
1	RF frequency range		FREQ	2412		2462	MHz	
2	TX Power		Po		9		dBm	
		1 st Side Lobe	M1	-		-20	dBc	
3	Spectrum Mask	2 nd Side Lobe	M2	-		-28	dBc	
		3 rd Side Lobe	М3	-		-45	dBc	
4	Symbol clock tolerance		Ft	-25		25	ppm	
5	Frequency tolerance		Ft	-25		25	ppm	
6	EVM	Rms	EVM	-		-28	dB	
7	TX Out of band spurious1	30MHz to 1GHz	TOS1	-		-36	dBm	
8	TX Out of band spurious2	1GHz to 12.75GHz	TOS2	-		-30	dBm	
9	TX Out of band spurious3	1.8GHz to 1.9GHz	TOS3			-47	dBm	
9	TA Out of Dania Spunous3	5.15GHz to 5.3GHz	1033			-47	ubili	
10	Rx sensitivity	PER<10%	SEN	-	-68	-64	dBm	
11	Maximum Input Level	PER<10%	MIL	-20		-	dBm	
12	RX Out of band spurious1	30MHz to 1GHz	ROS1	-		-57	dBm	
13	RX Out of band spurious2	1GHz to 12.75GHz	ROS2	-		-47	dBm	

RF Specifications (WLAN 11g/54Mbps, OFDM)

The Specification applies for Ta=25 degrees C, Supply voltage =Typical voltage

No.	Parameter	Condition	Symbol	Min	Тур	Max	Unit	Remark
1	RF frequency range		FREQ	2412		2462	MHz	
2	TX Power		Po		9		dBm	
		1 st Side Lobe	M1	-		-20	dBc	
3	Spectrum Mask	2 nd Side Lobe	M2	-		-28	dBc	
		3 rd Side Lobe	M3	-		-40	dBc	
4	Symbol clock tolerance		Ft	-25		25	ppm	
5	Frequency tolerance		Ft	-25		25	ppm	
6	EVM	Rms	EVM	-		-25	dB	
7	TX Out of band spurious1	30MHz to 1GHz	TOS1	-		-36	dBm	
8	TX Out of band spurious2	1GHz to 12.75GHz	TOS2	-		-30	dBm	
9	TX Out of band spurious3	1.8GHz to 1.9GHz	TOS3			-47	dBm	
9	TA Out of band spunouss	5.15GHz to 5.3GHz	1033			-47	ubili	
10	Rx sensitivity	PER<10%	SEN	-	-71	-65	dBm	
11	Maximum Input Level	PER<10%	MIL	-20		-	dBm	
12	RX Out of band spurious1	30MHz to 1GHz	ROS1	-		-57	dBm	
13	RX Out of band spurious2	1GHz to 12.75GHz	ROS2	-		-47	dBm	

TAIYO YUDEN CO., LTD.

Control No.		Control name
HD-AE-A150096	(4/4)	Electrical characteristics

RF Specifications (WLAN 11b/11Mbps, CCK)

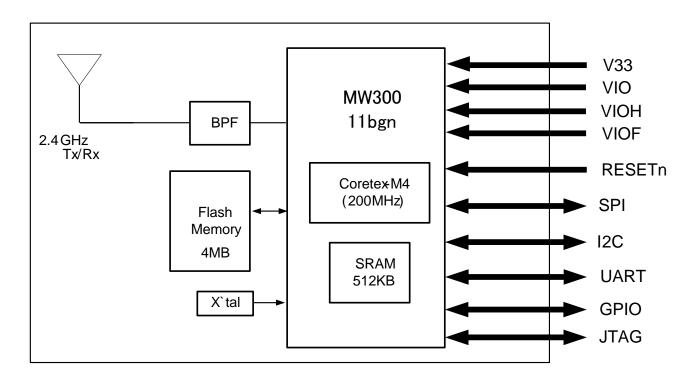
The Specification applies for Ta=25 degrees C, Supply voltage=Typical voltage

No.	Parameter	Condition	Symbol	Min	Тур	Max	Unit	Remark
1	RF frequency range		FREQ	2412		2462	MHz	
2	TX Power		Po		15		dBm	
3	Spectrum Mook	1 st Side Lobe	M1	-		-30	dBc	
3	Spectrum Mask	2 nd Side Lobe	M2	-		-50	dBc	
4	Dower up down rump	Power up	TU	-		2	us	
4	Power up-down rump	Power down	TD	-		2	us	
5	Frequency tolerance		Ft	-25		25	ppm	
6	EVM	Peak	EVM	-		35	%	
7	TX Out of band spurious1	30MHz to 1GHz	TOS1	-		-36	dBm	
8	TX Out of band spurious2	1GHz to 12.75GHz	TOS2	-		-30	dBm	
9	TX Out of band spurious3	1.8GHz to 1.9GHz	TOS3			-47	dBm	
9	1 × Out of ballu spullouss	5.15GHz to 5.3GHz	1033			-47	ubili	
10	Rx sensitivity	PER<8%	SEN		-86	-76	dBm	
11	Maximum Input Level	PER<8%	MIL	-10			dBm	
12	RX Out of band spurious1	30MHz to 1GHz	ROS1	-		-57	dBm	
13	RX Out of band spurious2	1GHz to 12.75GHz	ROS2	-		-47	dBm	

TAIYO YUDEN CO., LTD.

Control No.		Control name
HD-MC-A150096	(1/2)	Circuit Schematic

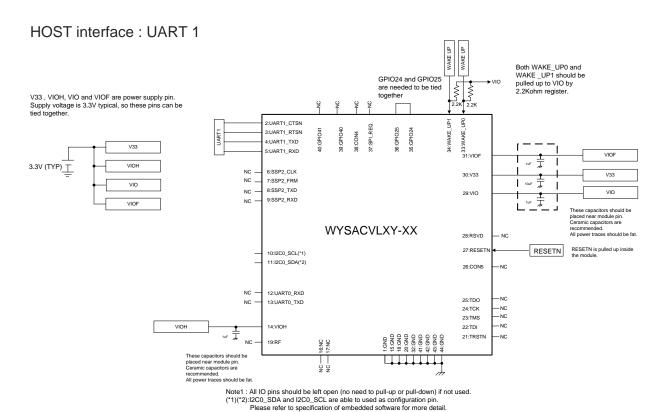
Block Diagram



TAIYO YUDEN CO., LTD.

Control No.		Control name
HD-MC-A150096	(2/2)	Circuit Schematic

Recommended peripheral circuit schematics



Preliminary

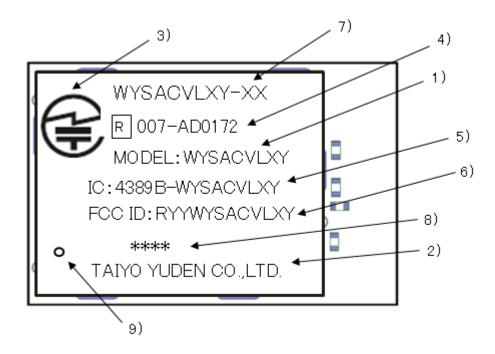
Control No. HD-AD-A150096	(1/5)	Control Outline	name /Appearance		
OUTLINE	Uni	it: mm,	Tolerances	unless	otherwise specified:
	21.4			<u> </u>	2.4max
14				I	
					1
					<u>Non-through hole</u>
Non through hala					
Non-through hole (TO	P VIEW)				

TAIYO YUDEN CO., LTD.

WYSACVLXY-XX

Control No.		Control name
HD-AD- A150096	(2/5)	Outline/Appearance

Indication of Shield Case



1) Model : WYSACVLXY

2) Manufacture : TAIYO YUDEN CO.,LTD.3) Japan logo mark : Specified logo mark

4) Japan ID : 007-AD0172

5) IC ID : 4389B-WYSACVLXY
6) FCC ID : RYYWYSACVLXY
7) Part Number : WYSACVLXY-XX

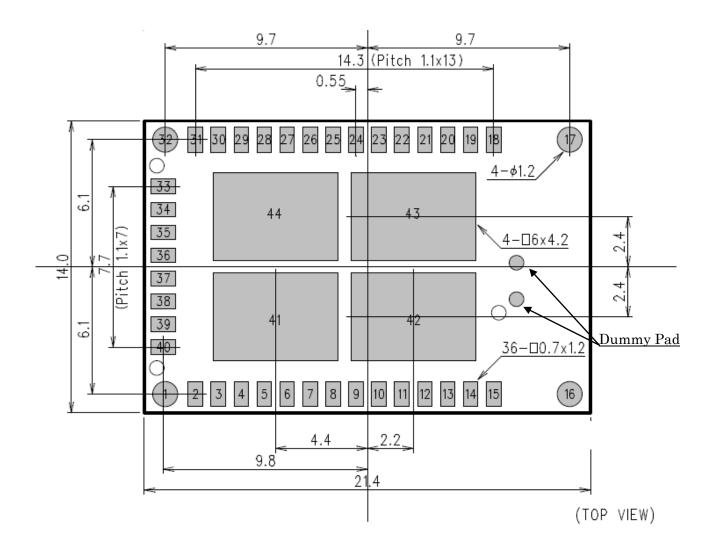
8) Lot number : Four digits

9) 1pin mark : ϕ 0.6mm hole on the shield case

Control No.		Control name
HD-AD- A150096	(3/5)	Outline/Appearance

Module Pad Dimension

Unit: mm



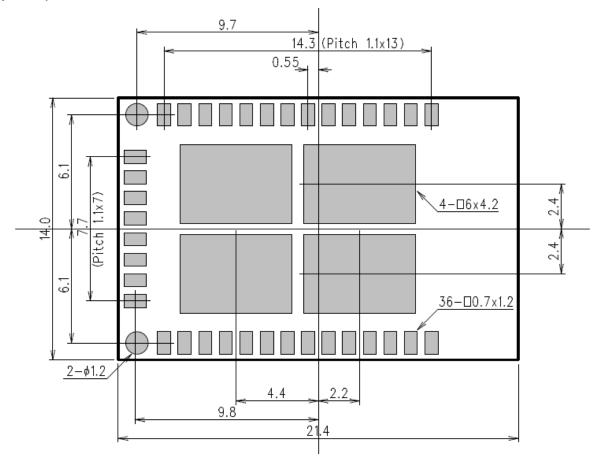
		,
Control No.		Control name
HD-AD- A150096	(4/5)	Outline/Appearance

Recommended Land Pattern Dimension

We recommend that pad sizes on mother board and pad sizes on module should be the same except for Pad-16 and Pad-17. Pad-16 and Pad-17 are not needed to solder on mother board and Land patterns for these pads are not needed.

Unit: mm

(Top View)

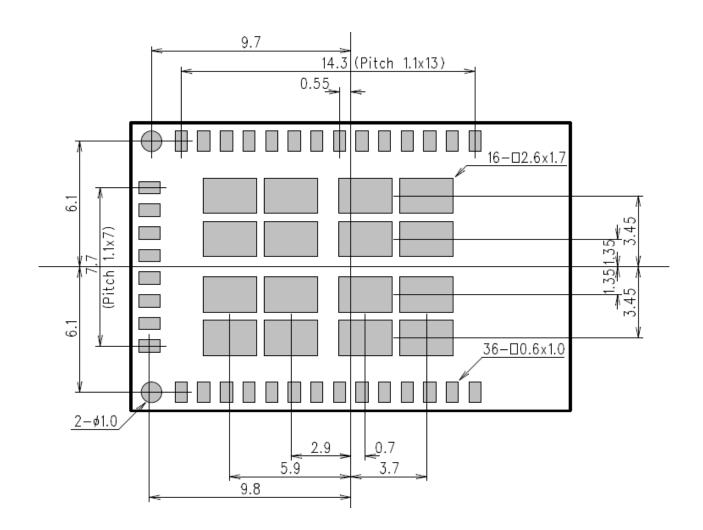


Control No.		Control name
HD-AD-A150096	(5/5)	Outline/Appearance

Recommended Metal Mask (Solder Mask) Conditions

Mask size see bellow. Thickness of the Metal Mask should be in the range 0.1 mm

Unit: mm



TAIYO YUDEN CO., LTD.

Control No.		Control name
HD-BA-A150096	(1/3)	Pin Layout

Pin No	module pin name	type	power domain	Description	88MW30 0 GPIO No	Note
1	GND	-	Ground	GND	-	
2	UART1_CTSn	I	VIO	UART1 CTSn (L:Clear to send, H:Not clear to send)	GPIO42	
3	UART1_RTSn	0	VIO	UART1 RTSn(L:Request to send, H:Not request to send)	GPIO43	
4	UART1_TXD	0	VIO	UART1 TXD	GPIO44	
5	UART1_RXD	I	VIO	UART1 RXD	GPIO45	
6	SSP2_CLK	1/0	VIO	Synchronous Serial Interface (SPI_CLK)	GPIO46	Not used
7	SSP2_FRM	I/O	VIO	Synchronous Serial Interface (SPI_CSN)	GPIO47	Not used
8	SSP2_TXD	0	VIO	Synchronous Serial Interface (SPI_DO)	GPIO48	Not used
9	SSP2_RXD	_	VIO	Synchronous Serial Interface (SPI_DI)	GPIO49	Not used
10	I2C0_SCL	I/O	VIOH	I2C0 SCL. Pull up to VIOH with 1Kohm register if use this pin as I2C.	GPIO5	Used to select start mode (*1)
11	I2C0_SDA	1/0	VIOH	I2C0 SDA. Pull up to VIOH with 1Kohm register if use this pin as I2C.	GPIO4	Used to force initialization (*1)
12	UART0_RXD	- 1	VIOH	UART0 RXD	GPIO3	Not used
13	UART0_TXD	0	VIOH	UART0 TXD	GPIO2	Not used
14	VIOH	- 1	VIOH	I/O Digital Power Supply	-	
15	GND	-	Ground	GND	-	
16	N.C	-	-	Dummy pad. No connect and do not solder.	-	
17	N.C	-	-	Dummy pad. No connect and do not solder.	-	
18	GND	-	Ground	GND	-	
19	RF	I/O	-	WLAN RF Interface (2.4 GHz Transmit/Receive) Should be left open and do not trace longer than land pattern.	-	

TAIYO YUDEN CO., LTD.

Control No.		Control name
HD-BA-A150096	(2/3)	Pin Layout

Pin No	module pin name	type	power domain	Description	88MW300 GPIO No	Note
20	GND	_	Ground	GND	-	
21	TRSTn	ı	VIOH	JTAG-TRSTN (Active L)	GPIO10	Not used
22	TDI	ı	VIOH	JTAG-TDI	GPIO9	Not used
23	TMS	ı	VIOH	JTAG-TMS	GPIO8	Not used
24	TCK	ı	VIOH	JTAG-TCK	GPIO7	Not used
25	TDO	0	VIOH	JTAG-TDO	GPIO6	Not used
26	CON5	I/O	VIO	Configuration Pin. Should be left open.	GPIO16	Not used
27	RESETn	I	VIO	RESET signal (Active low)	-	
28	RSVD	-	-	No Connect. Should be left open.	-	
29	VIO	I	VIO	I/O Digital Power Supply	-	
30	V33	I	V33	3.3V Power Supply	-	
31	VIOF	- 1	VIO_F	I/O Digital Power Supply	-	
32	GND	-	Ground	GND	-	
33	WAKE_UP0	_	VIO	Wakeup-0 signal (Active L). Should be pulled up to VIO with 2.2K ohm register outside the module.	GPIO22	
34	WAKE_UP1	I	VIO	Wakeup-1 signal (Active L). Should be pulled up to VIO with 2.2K ohm register outside the module.	GPIO23	
35	GPIO24	I/O	VIO	GPIO24 and GPIO25 are used to calibrate RC32k inside the module. Tie GPIO24 and GPIO25 outside the module and do not tie other signal.	GPIO24	
36	GPIO25	1/0	VIO	GPIO24 and GPIO25 are used to calibrate RC32k inside the module. Tie GPIO24 and GPIO25 outside the module and do not tie other signal.	GPIO25	Notuced
37	SPI_REQ	I/O	VIO	Interrupt for SPI	GPIO26	Not used

TAIYO YUDEN CO., LTD.

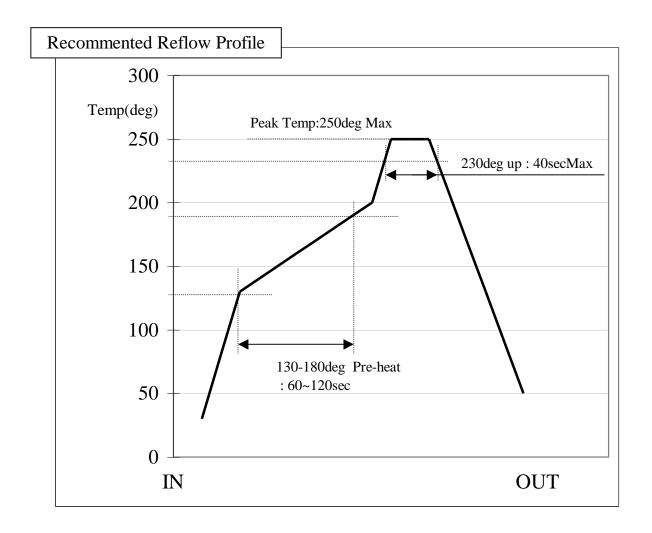
Control No.		Control name
HD-BA-A150096	(3/3)	Pin Layout

Pin No	module pin name	type	power domain	Description	88MW300 GPIO No	Note
38	CON4	I/O	VIO	Configuration Pin. Should be left open	GPIO27	Not used
39	GPIO40	I/O	VIO	General Purpose I/O 40.	GPIO40	Not used
40	GPIO41	I/O	VIO	General Purpose I/O 41.	GPIO41	Not used
41	GND	-	Ground	GND	-	
42	GND	-	Ground	GND	-	
43	GND	-	Ground	GND	-	
44	GND	-	Ground	GND	-	

Note: IO pins should be left open if not used, unless otherwise noted.

 $^{^{(*1)}}$ Please refer to the specification of embedded software for more detail.

Control No.	Control name
(1/1)	Reflow profile



WLAN Embedded Software Specification (Simplified Version) TAIYO YUDEN Standard Application for WLAN For WYSACVLXY-XX

This document is simplified version of specification document. Some of features and commands are not explained.

In case you adopt this module and design some appliance, please ask for the complete version of it to the local sales office.

TAIYO YUDEN CO., LTD.

Control No.	Control name
(1/8)	Software Specification

Copyright Information:

-TAIYO YUDEN CO., LTD. WLAN Embedded Specification Documentation-

TAIYO YUDEN Co., Ltd. lawfully has copyrights and other rights to the Embedded Software. Except as otherwise expressly provided herein, you are not permitted to disclose or offer the Embedded Software, either wholly or partly, to any third party (including uploading to your company or third party (ies)'s web sites and downloading by third parties from such sites), nor to copy, revise, reverse engineer, upgrade, make specification change, or alienate the Embedded Software.

You are requested to fully check and confirm the following by the start of mass production, although TAIYO YUDEN Co., Ltd. sufficiently inspects or verifies quality of the Embedded Software.

- (1) No bug, defect or other failure is included in the Embedded Software
- (2) No bug, defect or other failure arising from installation of the Module into your product
 - (3) Software fully meets your intended use

Copyright Year 2014-2016

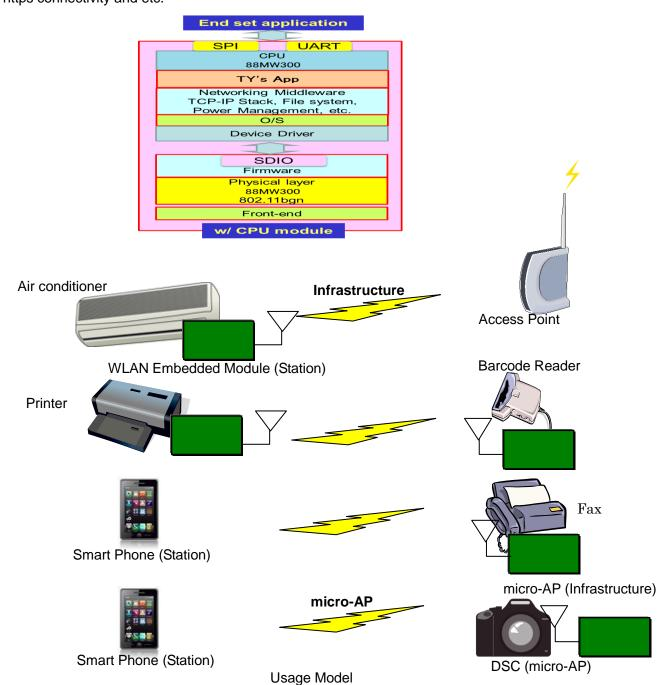
Firmware Version is 2.00.01 (Build3.2.12)

There is a possibility of changing a software specification.

Control No.	Control name
(2/8)	Software Specification

1. Overview

This specification is for TAIYO YUDEN Standard Application for WLAN (referred to as TY's App). Target applications are POS, Handy Terminal, Telemetry, FA, etc. This is explained only Wireless LAN Station feature and http connectivity. But the software has other feature such as micro AP mode, TCP, UDP, https connectivity and etc.



TAIYO YUDEN CO., LTD.

TAIYO YUDEN CO., LTD.

Control No.	Control name
(3/8)	Software Specification

2. PIN configuration

2.1. UART

Port: UART1

Baud rate: 115200 bps (default)

Parity : none Stop bit : 1

Flow control: hardware

Baud rate can be configured by STC command.

3. Control Command Syntax

Control commands which the host sends are based on character strings that start with "W"(ASCII code: 0x57, 87 decimal), and that end with <CR><LF> (ASCII code: 0x0D 0x0A) (decimal values 13, 10).

Response event which host receives are started with <CR><LF> and ended <CR><LF>. Please note that this specification / application does not allow for multiple commands to be sent to the host. The application is not responsible for parsing of packets / command sequences.

Command Mode - Control Command:

"W"{command characters}[Parameter1Parameter2:: Parameter(N)]<CR><LF>

Response Event:

<CR><LF>{command

characters}[Parameter1,Parameter2,::Parameter(N)]<CR><LF>

TAIYO YUDEN CO., LTD.

Control No.	Control name
(4/8)	Software Specification

4. Command List

Configuration Commands

	n Commands	Darameter	Doggoogo
Command	Function	Parameter	Response
Character			
Configuration		I December 2	0
STC	Set common setting value	Parameter 0:	Successful: ACK
		01 : UART baud rate	_ , , , , , , , , , , , , , , , , , , ,
			Failed: NAK##
	For instance	Parameter 1:	
	WSTC0100	Value	
	No.: 01 (UART baud rate)	00 : 115200 (default)	
	Value: 00 (115.2kbps)	01 : 9600	
		02 : 19200	
		03 : 38400	
		04 : 57600	
		05 : 115200	
		06 : 230400	
		07 : 250000	
		08 : 500000	
		09 : 1000000	
		10 : 1500000	
		11 : 2000000	
		* Baud rate setting will be updated	
		after reboot.	
STI	Set infrastructure configuration.	Parameter 0	Successful: ACK
		List Index	Failed: NAK##
	For instance	"1" ~ "4"	
	WSTI101ACCESS POINTA		
	List: 1	Parameter 1	
	No.: 01 (SSID)	Item No.	
	Value: ACCESS POINTA	"01" ~ "99"	
		Refer STI Profile Table	
	WSTI10312345678		
	List: 1	Parameter 2	
	No.: 03 (PSK)	Value	
	Value: 12345678	Refer STI Profile Table	
	Value. 12070010	TOTAL OTTE TOTAL TABLE	

Control No.	Control name
(5/8)	Software Specification

Infrastructure Control Commands

Command	Function	Parameter	Response
Character			
Link Control			
ISC	Scan for wireless networks * up to 30 th Access Point		Successful: SCR, ACK (ACK is termination) Failed: NAK##
ICO	Connect to a network	Parameter: List Index '0' – '4'	Successful: CON
	For instance WICO1 Before this command is issued, List Index corresponding to AP information must be set	'1' – '4' : Profile Index	Failed: NAK##
	using STI command.		
HTG	Start an HTTP session and read data (http_open_session, http_get_response_hdr, http_read_content, http_close_session)	Parameter 0: Handle "01" ~ "99"	Successful: RCS, RCT
	For instance WHTG02http://www.google.co.jp/	Parameter 1: URI contained Host Name or IP address (Max length 1024)	Failed: NAK## * NAK31 is followed by RCT response.

WYSACVLXY-XX

Control No.	Control name
(6/8)	Software Specification

Command	Function	Parameter	Response
Character			
HPS	HTTP Post	Parameter 0:	Successful:
		URI POK,	
	For instance	(Put a '*' in the edge of the	RCT
	WHPShttp://www.test.org/index.html*abc=1	URI.)	
	234&def=5678	(Max length 1024 without	Failed:
		'*')	NAK##
	* HTML is as follows.		
	<body></body>	Parameter 1:	
	<pre><form <="" action="index.html" pre=""></form></pre>	Content	
	METHOD='POST'>	(up to 3072byte,	* NAK31 is
	<input <="" name="abc" th="" type="hidden"/> <th>ASCII data)</th> <th>followed by</th>	ASCII data)	followed by
	VALUE='1234'>		RCT
	<input <="" name="def" th="" type="hidden"/> <th></th> <th>response.</th>		response.
	VALUE='5678'>		
	<pre><input type="submit" value="Click!'"/></pre>		

Control No.	Control name
(7/8)	Software Specification

STI Profile Table

Item No.	Item Name	Value	
01	ssid	Max 32characters	
02	security type '0': No security		
		'1': WEP with open key.	
		'2': WEP with shared key	
		'3': WPA/WPA2 with PSK mixed	
		'4' : WPA2 with PSK	
		In STU/GTU, only '0' or '4' can be accepted.	
03	security key	Max 64 characters	
		WEP: ASCII (5 or 13byte) / HEX (10 or 26byte)	
		WPA/WPA2 : ASCII	
04	addr_type	'0' : Static	
	'0' in STU/GTU	'1' : DHCP	
05	IP address (static addr type)	"XXX.XXX.XXX.XXX"	
06	subnet mask (static addr	"XXX.XXX.XXX.XXX"	
	type)		
07	default gateway (static addr	"XXX.XXX.XXX.XXX"	
	type)		
08	primary DNS server (static	"XXX.XXX.XXX.XXX"	
	addr type)		
09	secondary DNS server	"XXX.XXX.XXX.XXX"	
	(static addr type)		

Control No.	Control name
(8/8)	Software Specification

5. Error Codes

#	Error Name	Program Logic Cause	Action taken by host
FF	System Error	There is the possibility that the	Please inquire Taiyo Yuden.
		hardware is out of order.	
00	Command Not	It confirms whether or not the	Send the command once
	Recognized	command is correct.	again.
01	Bad Parameter	It confirms whether or not the	Send the command once
		parameter is correct.	again.
04	Connection Error	General connection error	Check parameter and retry.
			Reconnect or reboot.
05	Profile Error	UAP / ICO command is called with	Set micro-AP / Infrastructure
		invalid profile setting.	profile
10	Network Not Found	Access Point is not exist.	Check Access Point setting.
11	Authentication	Authentication error occurs in	Check parameter and retry.
	Failed	association to Access Point.	
12	DHCP Failed	IP address is not assigned after	Check Access Point setting.
		association to Access Point.	
14	Other Infrastructure	Other error occurs in connection to	Check Access Point setting.
	Connection error	Access Point.	
15	Infrastructure is	ICO / WPS command is called while	Disconnect infrastructure
	connected	infrastructure is connected.	with IDC command.
30	HTTP connection	Can not access HTTP server	Check WLAN connection
	error		and HTTP address.
			In HTTPS, check whether
			the server's certificate is
			installed.
31	HTTP status code	HTTP status code is not 200 (OK).	Check HTTP status code.
	Error	Status code will be added after a	
		comma.	
		For instance	
		NAK31,301	
		NAK31,404	
32	Invalid User	There is one or more invalid user	Check User certificates.
	certificates	certificates.	