

8

\checkmark				
			VE SPACE ON THE	
			SITY PACKAGING	
			GIVES DESIGN F	- [
	LATCHIN			
	· · — • · ·	ALTERNATIVE.		
		S STANDARD ID	FLAT CABLE HAF	ור
				7

- * HIGH TERMERATURE INSULATOR SUITAE

UNDER PLATING: 100μ" [2.54μm] NICKEL-OVERALL WIPING AREA: 30μ" [0.76μm] AVG. GOLD SOLDER TAILS: 200μ" [5.08μm] TIN LEAD OR MATTE TIN (SEE ORDERING MARKINGS: 3M LOGO, PART IDENTIFICATION NUMBER AND ORIENTATION

	2						1					+	
G. F Ar Bl	CIRCUIT BOARD LEXIBILITY WITH NESSES. E FOR "NO LEAD" G "PASTE IN HOLE"	2	REG APP "RO OF COM IN TH BETWE CONT SPEC SPEC SPEC NOTC 3M P MOUN FROM USE (3M F	S C ULA ENE HS PLI HES AIN IFI HES OLA TIN \$0 FAR	COMPL TOR IX COMF ANCE EVEN EVEN EVEN CATI CATI CATI CATI CATI G HAF LDER	LIA Y I PLI PLI CON E I T C S I T C S I S I NG NG RDW HRE 341	FORM NT NFOM ANCE NFOM NFOM DFC DATA THE TAK WIL KEY ARE: AD C AD C	SEE RMAT IN T E'' S TORS RMAT ONFL AND PROD E PR L AC ES P L AC I NS	THE ION HE ECTI ION ION ICT THA UCT ODUC RECE COMC S518 NG S		NT. TE		
	NFORMATION) TRIANGLE												
													2
	ACCESS DESIGN REFERENCE NEXT ASSEMBLY DESIGN REFERENCE NEXT ASSEMBLY ACCESS DESIGN REFERENCE NEXT ASSEMBLY ACCESS DO NOT SCALE DO 1 INCHES 0 ± .00 ± .01 .000 ± .005 .000 ± .03 .00 ± .13 .00 ± .13 .00 ± .13 .00 ± .13 .00 ±	J 5		F IS Poul, 55144 EA[DC FCH DRAWI 78	REVISE NUMBER AUG REVISE SSUE DAT ATTE This docu JATE This docu disclosed All right		2014 ND RE DESCF MFG APPVL R. SCHE BM COPY nd the int moy not than for rved. 4 - 0 0 C T	IG DRAWN RIPTION ERER (RIGHT 2 Aformation be reprod be reprod permission - 3M autho	DATE DATE SEF 015 it conta uced or f uced or f ized pur l l l l l l l l l l l l l l l l l l l	JC FT (05, urther or poses.	^{REV.}		Imaged: K.1 3/6/2015 12:57 PM UTC-06:00

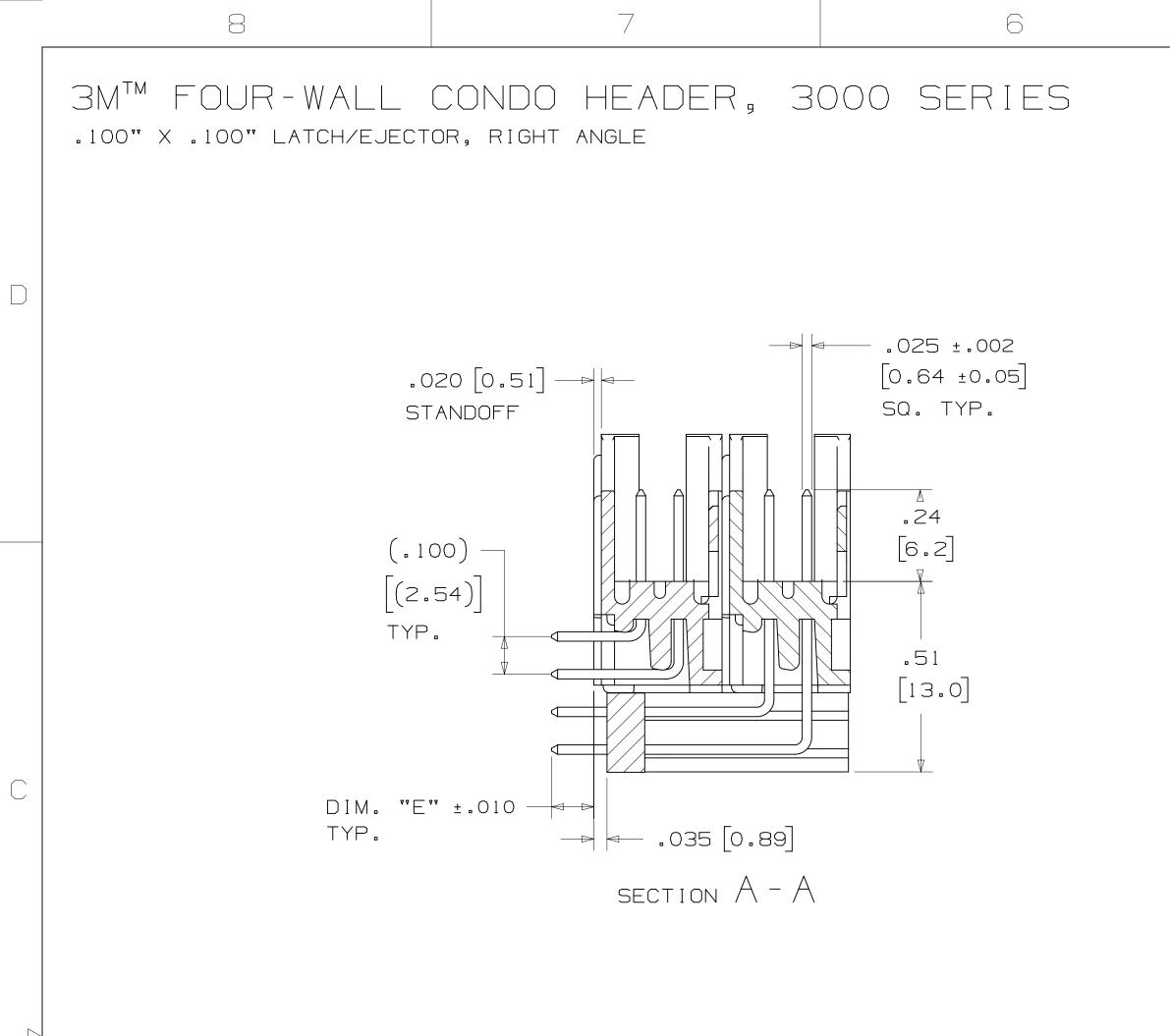


	TABLE 1								
PIN QTY.	3M PART NUMBER	DIM. "A"			POLARIZING NOTCHES	PIN QTY.			
20	3793	1.26 [32.1]	.865 [21.97]	.71 [18.0]	BC	20			
28	3314	1.46 [37.2]	1.065 [27.05]	.91 [23.1]	BC	28			
32	3408	1.56 [39.7]	1.165 [29.59]	1.01 [25.6]	ABC	32			
40	3428	1.76 [44.8]	1.365 [34.67]	1.21 [30.7]	ABC	40			
48	3627	1.96 [49.9]	1.565 [39.75]	1.41 [35.8]	ABC	48			
52	3429	2.06 [52.4]	1.665 [42.29]	1.51 [38.3]	ABC	52			
60	3440	2.26 [57.5]	1.865 [47.37]	1.71 [43.4]	ABC	60			
68	3431	2.46 [62.6]	2.065 [52.45]	1.91 [48.5]	ABC	68			
80	3432	2.76 [70.2]	2.365 [60.07]	2.21 [56.1]	ABC	80			
100	3433	3.26 [82.9]	2.865 [72.77]	2.71 [68.8]	ABC	100			
120	3372	3.76 [95.6]	3.365 [85.47]	3.21 [81.5]	ABC	120			
128	3764	3.96 [100.7]	3.565 [90.55]	3.41 [86.6]	ABC	128			

	TABLE 2	
3M PART NUMBER SUFFIX	CONTACT TAIL	DIM. "E"
- XX02	02	.112 [2.84]
-XX03	03	.155 [3.94]
NOTE :		

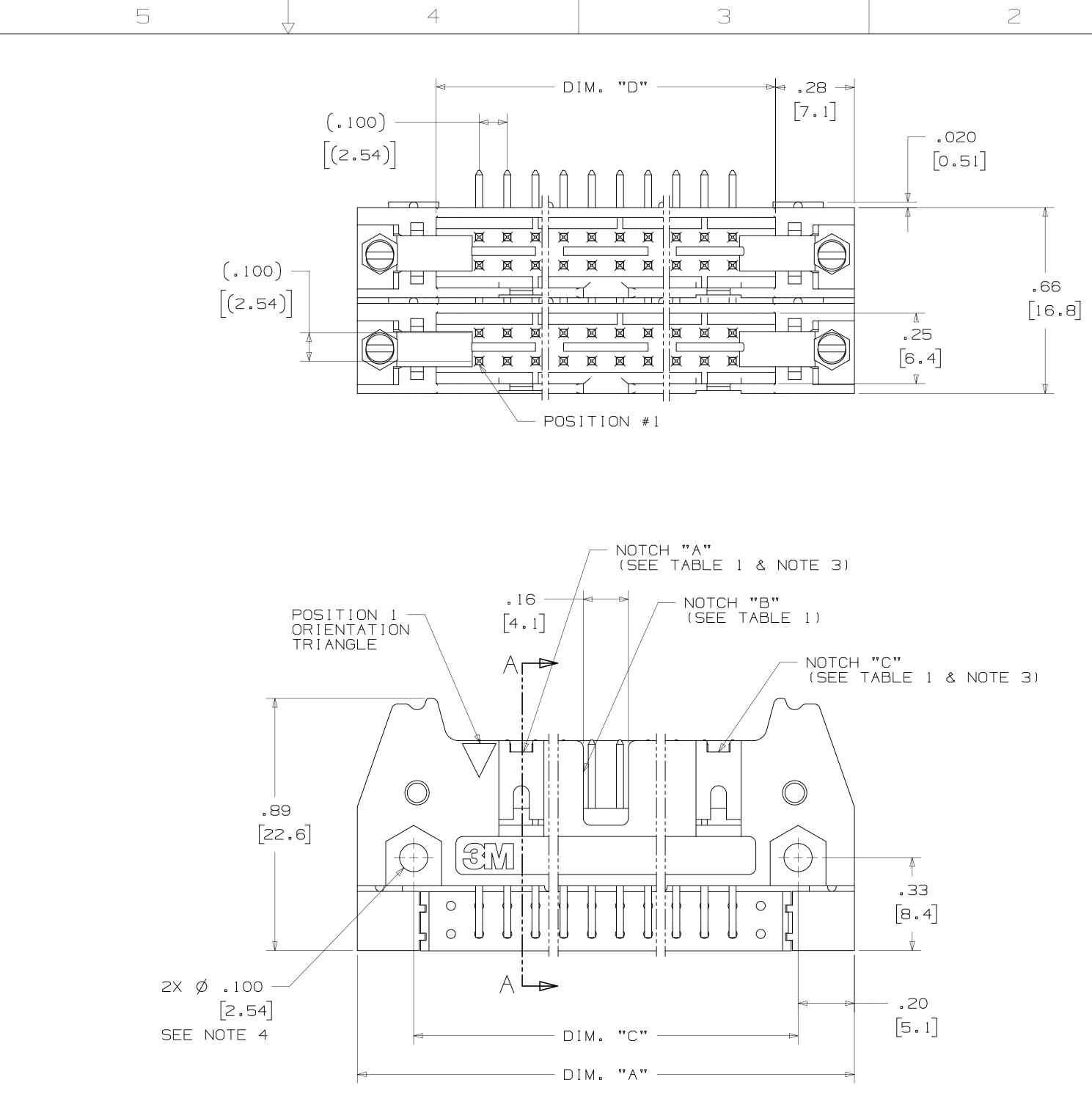
.112 [2.84] TAIL LENGTH SUITABLE FOR .062 [1.57] THICK PC BOARD.

8

В

A

6



З

2	1
	-

MAR 06,2015 JNC RS К 60056 REVISE ORDERING NUMBER J 56068 AUG 05,2014 JNC RS REVISED AND REDRAWN ISSUE DATE AND DESCRIPTION DESIGN REFERENCE NEXT ASSEMBLY DRFT CHKD ECO AUG 05,2014 DATE CASTIGLIONE DATE SEP 05,2014 © 3M COPYRIGHT **2015** This document and the information it contains are 3M property and may not be reproduced or further distributed without 3M permission, or used or N 55144 disclosed other than for 3M authorized purposes. All rights reserved. DIVISION DIVISION CODE EMSD Interconnect Solutions **3N** $\frac{\text{SCALE}}{1}$ TOLERANC EXCEPT A NOTED DO NOT SCALE DRAWING INCHES HEADER, 4-WALL, ± C .00 ± .01 CONDO, .100 X .100 .000 ±.005 HIRD ANGLE PROJECTION LATCH/EJECTOR, RA INTERPRET PER ASME Y14.5 - 2009 MILLIMETERS O ± **C** ± **.**3 $D^{\text{SIZE}} 78 - 5100 - 0774 - 9$ X SURFACE ROUGHNES .00 ±.13 .000 ± NUMBER SURFACES IODE □ MARKED LISTS I YES NO SHT 2 OF 3 3000 SERIES

2

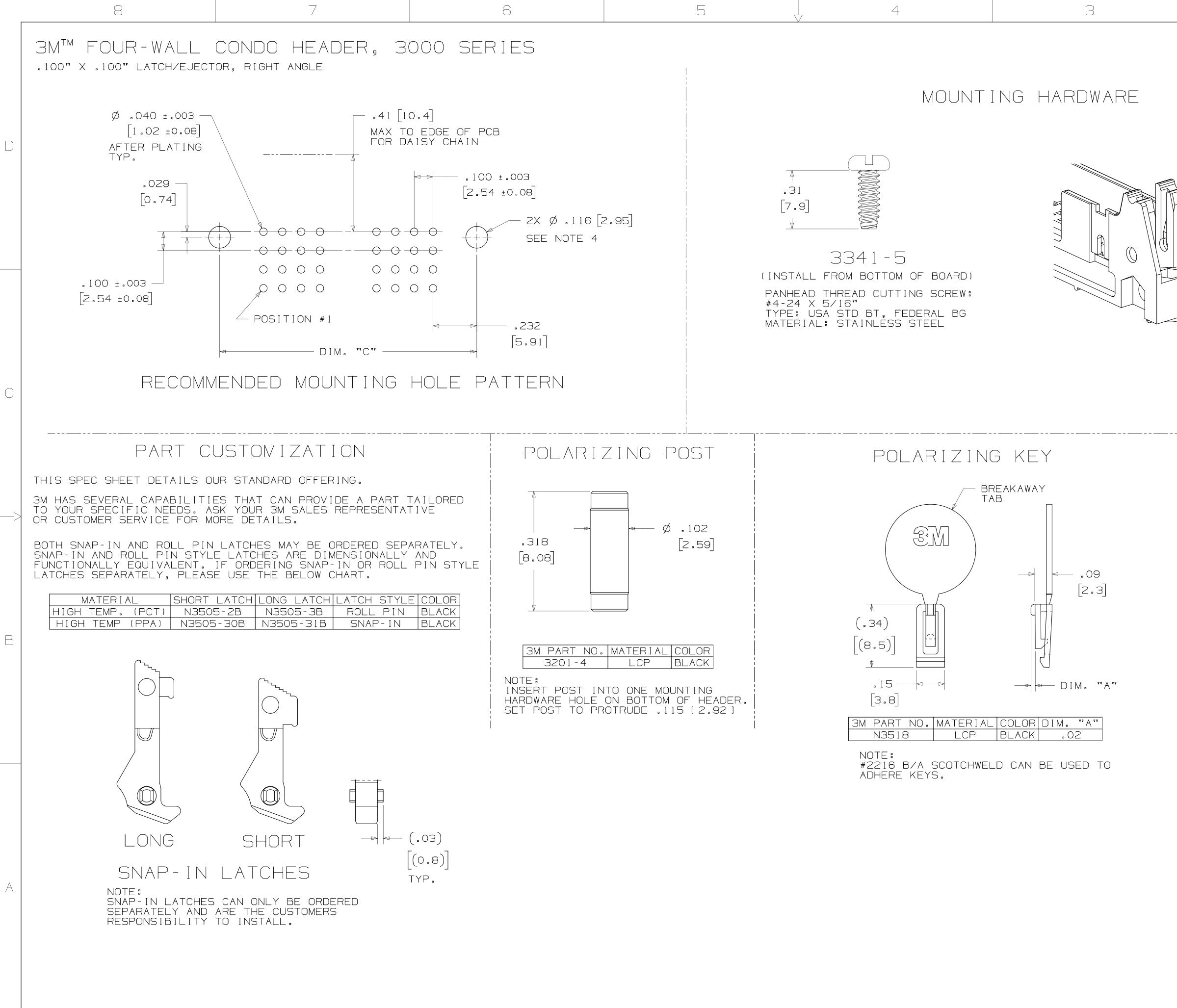
-

 \mathbf{X}

 \square

 \square

В



2 1	
#4-24 TYPE BT SELF THREADING SCREW WHEN USING LATCHES, MAXIMUM LENGTH OF SCREW IS .250 INCHES PLUS THICKNESS OF THE BOARD. TORQUE FOR EACH SCREW IS 3-5 INCH LBS.	

78-5100-0774-9 K

В

		к	60056	MAR OE	, 2015	JNC	RS
				REVISE OF NUMBER	RDERING		
		J	56068	AUG OS	5,2014	JNC	RS
				REVISED A	ND REDRAWN		
DESIGN REFERENCE NEXT A	SSEMBLY R	REV	ECO	ISSUE DATE AN	ND DESCRIPTION	DRFT	CHKD
ACCESS CODES			IGLIONE	AUG 05,2014	MFG	DATE	
	CH	нкр		DATE		DATE SEP 05	5,2014
	IVISION CODE		ме	Center This document	3M COPYRIGHT 2015 and the information it	contains	nre /
DO NOT SCALE SCALE <u>4</u>	TOLERANCES EXCEPT AS NOTED	5		Paul, 3M property ar distributed wi 55144 disclosed othe All rights res	and may not be reproduced thout 3M permission, or er than for 3M authorize served.	or furth used or d purpose	er s.
DRAWING 1	INCHES T	ITLE					
	00 ± .01				4-WALL	- 9	
	000 ± .005 0000 ±		CON	DO, .1	00 X .	1 O C)
ASME Y14.5 - 2009	MILLIMETERS O ±		LA	TCH/EJE	ECTOR,	RA	
MAX SURFACE ROUGHNESS .		CA0 NUME		drawing no. 78-510()-0774-	9	REV.
	MGLES	/ODE			ET. Ists □yes⊠no S	БНТ З	OF 3